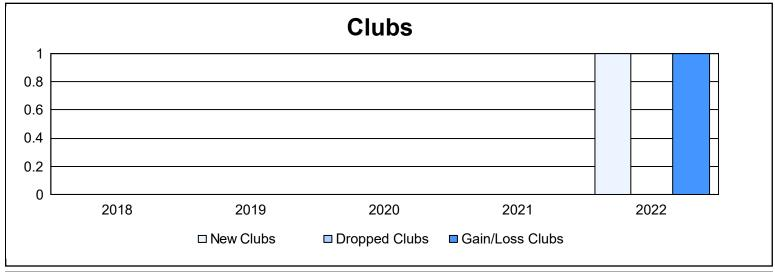
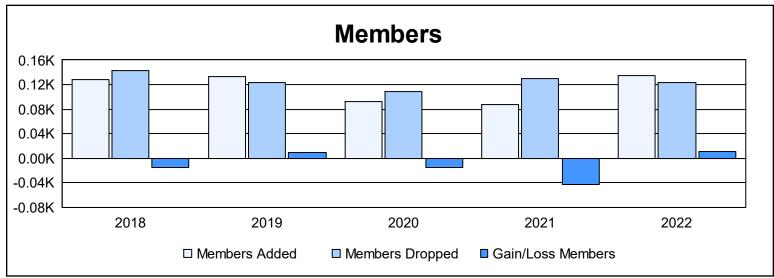
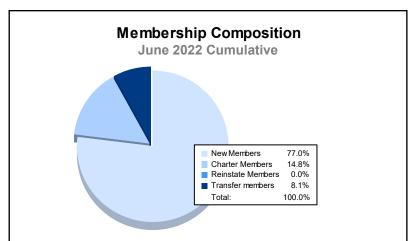
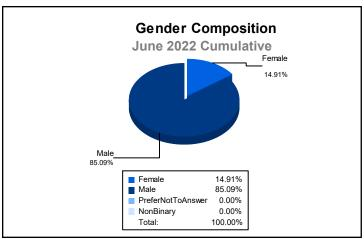
District 111SM As of June 2022 Cumulative

Year	New Clubs	Dropped Clubs	Gain/ Loss Clubs	New Members	Charter Members	Reinstate Members	Transfer Members	Total Member Added	Total Members Dropped	Gain/ Loss Members
2017-2018	0	0	0	115	0	5	8	128	143	-15
2018-2019	0	0	0	125	0	3	5	133	124	9
2019-2020	0	0	0	80	0	1	12	93	108	-15
2020-2021	0	0	0	78	0	5	4	87	130	-43
2021-2022	1	0	1	104	20	0	11	135	124	11
Average	0	0	0	100	4	3	8	115	126	-11









MBR0065 Page 2 of 2 8/10/2022 3:05:24PM